

## **Chapter at a Glance**

#### Scripture Focus

Luke 1:30-33, 38

Chapter

### **Chapter Goals**

- to identify that prayer can help us be open to God's plan
- to state that Mary is an example of complete trust in God
- to recall that we can always call on Mary to help us trust in God

## Catechism Pillar

Pray

#### **Catechism** References

965, 967-969, 973-975

### Key Words

gracious, ancestor, descendants

#### **Music Suggestions**

- "Mary Did You Know," by Pentatonix (RCA records)
- "I Say Yes, My Lord," by Donna Pena (GIA Publications, Inc.)

### **Background Reflection**

We can imagine that Mary had an immense capacity for love and that she was a person who prayed often. In fact, it seems that she might have prayed so often that being aware of God's presence was as much a part of her as breathing. When Mary was presented with the angel's news about God's plan for her, she was able to trust God completely.

Isn't this what we want? to have such a constant and steady awareness of God's presence in our lives? to know that everything around us is truly from God? to be free enough to say yes without hesitation when God presents his plan to us? to be so aware of God within us and beside us, just as Mary was?

We can ask Mary to lead us to her Son. She is uniquely able to show each of us how to let God into our lives. She can and will show us how to be close to God, so that knowing his presence becomes as automatic as breathing.



# Day 1-Get Ready!

#### **Materials Needed**

- The Catholic Children's Bible and the chapter 20 activity booklet
- extra bookmarks for children who need replacements

## Opening

- Invite the children to turn to page 1 of the chapter 20 activity booklet.
- Begin prayer by leading the children in the Sign of the Cross. Then say, "Let us remember that we are in the holy presence of God." Allow about 10 seconds of silence.
- Read aloud the prayer on page 1 of the activity booklet. Invite the children to say "Amen," and then close with another Sign of the Cross.
- Encourage the children to look at the image on the front of the activity booklet. Invite them to share what they see and to predict what the chapter might be about. Read the chapter title or invite a volunteer to read it.

## **Engage Activity**

- Invite the children to share some of the qualities that people think of when they think of mothers. List these on the board as the children respond.
- Encourage the children to share reasons why mothers are seen as special and important. You may want to acknowledge that some mothers may struggle and not always be the best they can be. Some children may not have a relationship with their mother or have a strained or negative experience with their mother.
- Ask the children what they know about Jesus' mother and what she did for Jesus.
- Tell the group that they will be reading about Jesus' mother in this chapter and will see how she responded when God chose her to be the mother of Jesus.

## **Bible Background**

- Tell the children that the Scripture passage for this chapter comes from the Gospel of Luke. Invite the children to turn to page 15 in *The Catholic Children's Bible* and find "Luke" on the bookshelf. Ask them to share whether the book is found in the Old or the New Testament (*New Testament*). Invite them to note the color of the book and that this book is part of a collection of books called the Gospels and Acts. Encourage them to find this color on the bottom pages of the Bible to get a general sense for where these books are found.
- Help the children to use the table of contents to find the first page of Luke (page 1570). If there is time, read, or have a volunteer read, the introduction to the book if it hasn't yet been read to the group.

**Chapter 20** 

- Invite the children to find Luke 1:26–38 (page 1572). Point out the green leaf at the beginning and end of the passage.
- Have the children turn to the Featured Story on page 1574. Explain that the green leaves on this page mark that this is a shortened version of the same Scripture passage found on page 1572. Point out that the Scripture citation of the Featured Story matches the citation on the front of the activity booklet.
- Invite the children to place their bookmarks in these pages, and explain that you will read this Scripture on day 2 to discover what it says.

## **Closing Prayer**

• Close the day by leading the children in the Sign of the Cross and a brief, spontaneous prayer or by playing one of the music suggestions for the chapter.

## Day 2–Dive In!

#### **Materials Needed**

• The Catholic Children's Bible and the chapter 20 activity booklet

## Opening

- Begin prayer by leading the children in the Sign of the Cross. Then say, "Let us remember that we are in the holy presence of God." Allow about 10 seconds of silence.
- Close with another Sign of the Cross.

## **Scripture Focus**

- Invite the children to use their bookmarks to return to pages 1574–1575 in *The Catholic Children's Bible*. Ask them to look at the artwork and share what they see.
- Read the Scripture passage to the children. Be sure to discuss the bold key words with them. Then ask the children several questions to check for comprehension, such as the following:
  - > Who sent the angel to Mary? (God)
  - What was the message the angel told Mary? (that God has been gracious to her, and she would give birth to Jesus)
  - > What was Mary's answer to the angel? (that she is the Lord's servant; yes)
- Have the children turn to the activity on page 2 of the activity booklet and complete it. *Answers: afraid, gracious, Jesus, great, Son, servant, happen*

#### **Understand It!**

- Read aloud the Understand It! on page 1575, or have a volunteer read it.
- Invite the children to summarize what they just heard, asking them key questions about the reading to check for comprehension.



**Chapter 20** 

- Review some of the key points with them:
  - The angel told Mary that God chose her to be the mother of Jesus, and that Jesus would be a great king.
  - Even though Mary did not know how this would happen, she trusted God and said "Yes!"
  - > Because Mary said yes to God, Jesus was able to save us all.
  - > Good things happen whenever we say yes to God, like Mary did.
- Emphasize that even though Mary was afraid of such a great responsibility, she still trusted God totally. Tell the children that Mary is a model for us by showing us how to trust God completely.

#### Live It!

- Read aloud the Live It! on page 1575, or have a volunteer read it.
- Ask the children to pray the prayer to Mary together.

#### Tell It!

- Ask the children to look at the images in the Tell It! on page 1575.
- Invite volunteers to share what is shown in each box and how it relates to the Scripture story. (Image 1 shows an angel talking to Mary. Image 2 shows an angel telling Mary that God wanted her to be the mother of Jesus. Image 3 shows an angel telling Mary that her Son would be a great king. Image 4 shows Mary answering the angel.)

## **Closing Prayer**

• Close the day by leading the children in the Sign of the Cross and an appropriate prayer from pages 1990–1995 of *The Catholic Children's Bible*.



### **Materials Needed**

- The Catholic Children's Bible and the chapter 20 activity booklet
- materials for planting seeds: cups or small pots, soil, water, flower seeds
- a board or poster to write on
- materials for any of the additional activities you choose

## Opening

- Begin prayer by leading the children in the Sign of the Cross. Then say, "Let us remember that we are in the holy presence of God." Allow about 10 seconds of silence.
- Close with another Sign of the Cross.

## **Core Learning Activity**

#### Seeds of Faith

- Invite the children to share what they know about planting and growing seeds.
- Present the class with materials for planting seeds: cups or small pots, soil, water, flower seeds.
- Call the children's attention to the details of the seeds: size, color, etc. If the seeds are from a packet, show them the picture on the packet and tell them a little about the kind of flower the seeds are from.
- Show the group how to prepare the soil and plant the seeds. Help them complete each step as necessary.
- Invite the children to talk about what their next steps will be to care for the seeds they have planted. Remind the children about the importance of the right amount of sun and water for the seeds. Have the group clean the area.
- Tell the children that they will take home the seeds they have planted. Remind them to care for them there.

#### **Process the Activity**

- Remind the children that when they have a seed to care for, they can't ignore it. Explain that it must be watered and exposed to sunlight.
- Compare the seed to their relationship with God. Tell them that knowing about God and loving God need attention.
- Explain that their faith and their love for God started out when they were baptized. Tell them that their faith was small like a seed. Help them understand that because they are learning about God and praying, the seed of their faith is growing daily.
- Invite the children to share their thoughts on how they can care for their relationship with God. (Encourage responses such as going to church, praying, and reading the Bible.)

#### **Additional Activity Options**

Chapter 20

If the core activity would not work for your group for any reason, you may choose to use any of the additional activities on page 285 in its place.

## **Core Teaching**

- Explain to the children that when God chose her to be the mother of Jesus, Mary knew she could trust God and told the angel that she would do what God asked her to do. Tell them that Mary said yes to God because she knew that God had a special plan for her.
- Explain to the children that God also has a special plan for them. Tell them that they probably don't know yet what that plan is, but if they continue to talk to God every day in prayer, they will understand, more and more, what God's plan is for them.

- Point out that Mary showed us, by her example, what it is like to trust God completely. Tell the children that we can always ask Mary to help us understand what God's plan is for us and to help us grow in our faith and trust in God.
- Tell the children that the Hail Mary is a prayer that we say often. Explain that in this prayer we ask Mary to pray for us. Direct the children to locate the Hail Mary on page 1991 in *The Catholic Children's Bible*. Say the prayer together.
- Invite the children to turn to page 1996 and have a volunteer or volunteers read the paragraph about the Rosary. Emphasize that this is another special kind of prayer devoted to Mary.
- Ask the children some questions to check for comprehension, such as the following:
  - How can we discover what God has planned for us? (Pray; accept reasonable responses.)
  - What does Mary's yes to God model for us? (complete faith and trust in God)
  - What are two prayers we pray that are devoted to Mary? (the Hail Mary and the Rosary)
- Invite the children to turn to the activity on page 3 of the activity booklet and complete it. If there is not enough time, have the children complete the activity at home and bring it back the next day to check. *Answers: 3, 1, 4, 6, 2, 5*

## **Closing Prayer**

• Close the day by reading aloud the prayer on page 1 of the activity booklet, or have a volunteer read it. Invite the children to say "Amen," and then close with another Sign of the Cross.



**Chapter 20** 

## Day 4–Go!

#### **Materials Needed**

- the chapter 20 activity booklet
- a board or poster to write on
- copies of the handout "Chapter 20 Review," one for each child
- crayons, a few for each child

## Opening

- Begin prayer by leading the children in the Sign of the Cross. Then say, "Let us remember that we are in the holy presence of God." Allow about 10 seconds of silence.
- Close with another Sign of the Cross.

Note: The handout "Chapter 20 Review" can be found at the end of this chapter or accessed online at www.smp.org/ discover\_grade2 school.

	Chap	ter 3 Revi	EM			
	Place on X in front of each word o Body of Christ.	r phrase that correctly	describes the Church as the			
	1. The Church is called the	Body of Christ.				
	2. Jesus is the Head of the	Body of Christ.				
	3. We are members of the	Body of Christ.				
	4. Each part of the Body of Christ is important.					
	5. Not everyone is needed in the Body of Christ, the Church.					
-	Grele the correct word or phrase t	not best completes the	sentence.			
	6. Everyone who is born		nt member of the Church. ptized			
	7. We are the					
	handa		hair			
	8. Each person has special					
	songs		gifts			
	9. We can help other members of the					
	Church		harity			
	10. We can help other					
	people	F	lants			
7	0 Saint Mary's Press Finding Faith in Effe		Chapter 3, Grad			
•						



### Review

- Invite the children to think back over all the different things they did in this chapter, and invite volunteers to share some of the key things they learned.
- Take time to get input from the group, and write their answers on the board.
- Ensure that the following points are made, write them on the board, and circle them:
  - Prayer can help us be open to God's plan.
  - Mary is an example of complete trust in God.
  - We can always call on Mary to help us trust in God.
- Give each child a copy of the handout "Chapter 20 Review" if you would like to incorporate an assessment on day 4. After allowing time for completion, correct the handout together, going over any answers that need reinforcement. Invite the children to correct any items they may have answered incorrectly. Answers: 1. gracious, 2. ancestor, 3. Descendants, 4. Hail Mary, 5. Rosary, 6. colored in, 7. blank, 8. colored in, 9. colored in, 10. blank

## **Chapter Wrap-Up**

- Have the children turn to page 4 of the activity booklet. Read the "People of Faith" section aloud. Add any other information you know about Our Lady of the Rosary, and lead the children in saying, "Our Lady of the Rosary, pray for us." Assure them that they can ask for Our Lady's help at any time.
- Encourage the children to remind their parents to read through the family page on the back of the activity booklet.
- Remind the children to take their planted seeds home and care for them.
- Invite the children to locate the image of Mary and the angel on the bottom of page 1574 in *The Catholic Children's Bible*. Encourage them to find this image on their folders. It can be found in one place.

## **Closing Prayer**

- Begin prayer by leading the children in the Sign of the Cross and saying, "Let us remember that we are in the holy presence of God," followed by a few seconds of silence.
- Together pray the Hail Mary.
- Close with a final Sign of the Cross.





The following suggestions can be used alone or in some combination to create an additional lesson for day 5. Choose the suggestions that best fit in with your particular schedule or any specific objectives you might have.

## **Journal or Artistic Reflection**

Invite the children to use a journal to write about the key learnings from the chapter. Encourage them to recall the things they found most interesting or helpful and what they might do differently because of what they learned. Alternatively, you might encourage the children to share their significant learnings through art, skits, or other forms of creative expression.

## We Know and Live Our Faith

The following article in the *We Know and Live Our Faith* resource corresponds to concepts introduced in this chapter:

• "Mary Is the Mother of God," page 16

Read the selection aloud, or invite a volunteer to read. Check for understanding by asking several questions. You may want to summarize the key concepts for the children.

## **Additional Activity Options**


Use any of the additional activities on page 285 not used during any of the lessons to reinforce the core learning goals of the chapter.

## **Review and Chapter Wrap-Up**

If you have a full class period for day 5, you could consider using day 4 to incorporate one of the additional activities on page 285 or the *We Know and Live Our Faith* resource to reinforce the core concepts of the chapter. Then day 5 can include the verbal recall of the key learnings of the chapter, the "Chapter 20 Review," and the chapter wrap-up.

## **Liturgical Readings**

Read through the Gospel (or all of the readings) for the upcoming Sunday liturgy—a list of readings can be found by using the calendar on the USCCB website *(www.usccb.org)*—and invite the children to share what they hear as the message. You do not need to provide lengthy background or explanation of the reading(s) or look for specific answers. Rather, encourage the children to open their ears and hearts to what the reading(s) might be saying to them and use this as a time of preparation for Sunday liturgy.





**Chapter 20** 



## The Rosary (15 minutes)

- Show the rosary to the class. Ask if any of the children have prayed the Rosary before. Invite them to share what they know about this prayer.
- Direct the children to turn to pages 1996 and 1997 in *The Catholic Children's Bible.*
- Invite the children to read through the description of the Rosary.
- Distribute, if possible, actual rosaries to the children, or use the rosary you showed to start the activity.
- Explain the diagram on page 1996 to the children. Have them start at the cross. Ask a volunteer to read aloud the short paragraph or descriptive line. Ask the children to point to the diagram at that spot and then point to the actual rosary at that spot.
- Direct the children's attention to the next page and explain that when we pray the Rosary, we remember different events in the life of Mary and Jesus.
- Briefly discuss some of the events listed on this page.
- Conclude the activity by praying a decade of the Rosary together.

### The Queen of Heaven (15 minutes)

- Show the children the statue of Mary you have brought to class. Explain that "Queen of Heaven" is one of the special titles we call Mary.
- Tell them that crowning Mary as Queen of Heaven is a tradition that has been part of our faith for many years. Share that when we crown Mary, we honor her because she is Jesus' mother and she showed us how to trust God.
- Give each child a short string of colored yarn and instruct the children to tie it in a ring shape so that it can fit on the head of the statue of Mary.
- Invite each child to place their yarn "crown" on the head of the Mary statue while you sing a song about Mary or pray the Hail Mary.

### Images of Mary (15 minutes)

- Watch the video "Why We Should Love the Virgin Mary: Pope Francis Minute" (YouTube, 2:36).
- Explain to the children that Mary has been the inspiration for artists for hundreds of years.
- Show the class some pictures of Mary you have either downloaded or found in books, Christmas cards, or holy cards. Talk together about what the pictures show about Mary.
- Distribute the blank paper and drawing materials, and ask the children to draw their idea of what Mary might have looked like. Encourage them to include symbols of Mary and Jesus in their art.
- Invite the children to show their art to the class and explain any features they have included.

#### Materials Needed

- a rosary to use as an example
- a rosary for each child, if possible

#### Materials Needed

- a statue of Mary
- short strings of yarn, one for each child

#### Materials Needed

- a computer with internet access
- a computer projector
- pictures of Mary
- blank paper
- markers, crayons, or colored pencils



Read the words in the box, then read the sentences below. Choose the word that best completes the sentence and write it on the line.

	Descendants	gracious	Hail Mary	ancestor	Rosary
1.	"To be kind" is an	other way to s	ay, "to be		
2.	An		is a family meml	per who lived a	long time ago.
3.		are a	ll of a person's cl	nildren down thr	rough time.
4.	In the		, we ask <i>l</i>	Mary to pray fo	r us.
5.	The devoted to Mary.	is	another special p	orayer with mar	ny Hail Marys

Read the following statements. If the statement is true, color the flower. If the statement is false, leave the flower blank.

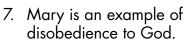


Prayer can help us be open to God's plan.



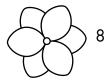
9. We can always call on Mary to help us trust in God.







10. Mary can never help us.



8. Mary is an example of complete trust in God.





Chapter

saint mary's press



Luke 1:30-33, 38

# Prayer

Dear Father, you chose Mary to be the mother of your Son, Jesus. Mary shows us the way to trust in you. May she lead us to Jesus. In his name we pray. Amen.

1

0

0

	Use the Featured Story on page 1574 of The Catholic Children's Bible (Luke 1:30–33, 38) to fill in the missing words.				
afraid great	happen Jesus	servant Son	gracious		
The ang	el said to Mary, "D	on't be			
Mary; G	od has been		to you.		
You will	become pregnant o	and give birth to	a son,		
and you	will name him		·		
He will k	be	and be	called the		
	of	the Most High G	God."		
Mary	answered, "I am t	he Lord's			
May it _			u have said."		

1/2

~

1.

Write the correct number on each line to put the words of the Hail Mary in order. You can look on page 1991 of *The Catholic Children's Bible* for help.

Blessed art thou among women,

\_\_\_\_ Hail Mary, full of grace,

\_\_\_\_\_ and blessed is the fruit of thy womb, Jesus.

\_\_\_\_ now and at the hour of our death. Amen.

\_\_\_\_\_ the Lord is with thee.

\_ Holy Mary, Mother of God, pray for us sinners,



# Family Page

## **Background Reflection**

We can imagine that Mary had an immense capacity for love and that she was a person who prayed often. In fact, it seems that she might have prayed so often that being aware of God's presence was as much a part of her as breathing. When Mary was presented with the angel's news about God's plan for her, she was able to trust God completely.

Isn't this what we want? to have such a constant and steady awareness of God's presence in our lives? to know that everything around us is truly from God? to be free enough to say yes without hesitation when God presents his plan to us? to be so aware of God within us and beside us, just as Mary was?

We can ask Mary to lead us to her Son. She is uniquely able to show each of us how to let God into our lives. She can and will show us how to be close to God, so that knowing his presence becomes as automatic as breathing.

## **Family Activities**

- Talk with your child and compare faith in God to a seed. Explain that faith is deep inside us, but we cannot always see it. Help your child understand that faith needs to be watered with prayer every day. Explain that prayer helps us to be open to God's plan for us.
- Read the Featured Story on page 1574 in The Catholic Children's Bible (Luke 1:30–33, 38) together. Ask your child to share what she or he has learned from this story.
- Watch the video "Why We Should Love the Virgin Mary: Pope Francis Minute" (YouTube, 2:36) together. Talk with your child about how Mary can help us trust in God. Pray the Hail Mary together as a family.

## **People of Faith**

#### Our Lady of the Rosary


For thousands of years, Christians have asked Mary to help them follow Jesus. The feast of Our Lady of the Rosary was begun in 1573 to thank Mary for the many blessings we have received through her prayers. We celebrate this feast on October 7.

#### Prayer

Pray this prayer together as a family, beginning and ending with the Sign of the Cross.

Dear God, when you chose Mary to be the mother of Jesus, you gave your Son the perfect mother. Bless our family, and show us how to be more like Jesus, Mary, and Joseph in our love and care for one another. Amen.

The scriptural quotations on page 2 are from the *Good News Translation®* (Today's English Version, Second Edition). Copyright © 1992 by the American Bible Society. All rights reserved. Bible text from the *Good News Translation* is not to be reproduced in copies or otherwise by any means except as permitted in writing by the American Bible Society, 1865 Broadway, New York, NY 10023 (*www.americanbible.org*).





Finding Faith in Life

WR



Luke 1:30-33, 38

## Prayer


God, our Father, we ask you to be with us as we prepare for the coming of your Son, Jesus. Show us how to make room in our lives for his love and peace. Amen.



0

0

Use the Featured Story on page 1574 of *The Catholic Children's Bible* (Luke 1:30–33, 38) to solve the clues to the crossword below and learn more about the angel's message.



- 3. Mary's Son would be a king, as his \_\_\_\_\_ David was.
- 4. The angel told Mary that God had been \_\_\_\_\_ to her.
- 5. The angel told Mary that she would give \_\_\_\_\_ to a Son.
- 6. Mary agreed that everything should \_\_\_\_\_ to her as the angel had said.
- Mary's Son would be and would be called the Son of God.
- 7. Mary's Son would be king of the \_\_\_\_\_ of Jacob forever.

8. Mary agreed that she was the Lord's \_\_\_\_\_.



**Leader:** Let us begin our prayer with the Sign of the Cross. Let us remember that we are in the holy presence of God.

Leader: Loving God, heavenly Father, you sent your angel to Mary.

#### All: Come, Lord Jesus.

**Leader:** The Angel Gabriel gave her the Good News that she would give birth to your Son, our Savior.

#### All: Come, Lord Jesus.

**Leader:** We celebrate this Good News during Advent, and we look forward to celebrating Jesus' birth this Christmas.

All: Come, Lord Jesus.

Leader: We light [this candle / these candles] as a sign of peace [hope, joy, love].

#### All: Come, Lord Jesus.

**Leader:** Jesus is the light of the world. May he light our way in Advent and throughout our lives.

All: Come, Lord Jesus.

**Leader:** We ask this in the name of the Father, and of the Son, and of the Holy Spirit. Amen.

# **Family Page**

## **Background Reflection**

Advent is a time of preparing for the coming of Jesus. The word *Advent* comes from a Latin root meaning "to arrive" or "to come toward." When we prepare for something, we walk toward it. We think ahead and make plans. We gather courage and hope, and we look forward to the joy the big event will bring.

All year long, we celebrate and try to follow Mary's example in saying yes to God as we walk toward him throughout our lives. During Advent, we prepare to welcome him in a more intense, more immediate way. Let us pray that, like Mary, we will be ready to accept with peace whatever God asks of us.

## **Family Activities**

- Read together the Featured Story on page 1574 in The Catholic Children's Bible (Luke 1:30–33, 38). Talk about what Mary may have felt when she heard Gabriel's news. Talk about what it is like to know that a baby is on the way.
- Brainstorm with your child to create a list of ways your family can say "yes" to God more often. Examples might include going to the Sacrament of Penance and Reconciliation together, beginning a habit of family prayer, or practicing more patient behavior with one another at home.
- Watch the video "Light the Advent Candle" (YouTube, 2:26) together. Talk about your family's existing Advent wreath, or make plans to set up a new one. Rather than purchasing a new wreath, create a simple homemade wreath from craft supplies and recycled items you may already have.

## People of Faith

#### Our Lady of Guadalupe (1531)

Mary appeared to a Mexican farmer named Juan Diego. She dressed as a Mexican woman and spoke in the local language. Mary asked for a church to be built in her honor for the people of Mexico. We celebrate Our Lady of Guadalupe on December 12.

### Prayer

Pray this prayer together as a family, beginning and ending with the Sign of the Cross.

Loving God, you sent the Angel Gabriel to deliver your message to Mary. You send messages to us too. Help us listen for your voice and say "yes" to what you ask. We ask this in Jesus' name. Amen.